

DAILY SPICES REPORT

21 Nov 2023

- JEERA
- DHANIYA
- TURMERIC



Kedia Stocks & Commodities Research Pvt. Ltd.





NCDEX Future Market Update

| Commodity | Expiry | Open | High | Low | Close | % Change |
|-----------|-----------|-----------|-----------|-----------|-----------|----------|
| TURMERIC | 20-Dec-23 | 12,590.00 | 12,800.00 | 12,360.00 | 12,496.00 | -1.59 |
| TURMERIC | 19-Apr-24 | 14,770.00 | 15,078.00 | 14,666.00 | 14,814.00 | -0.88 |
| JEERA | 20-Dec-23 | 44,390.00 | 45,610.00 | 44,250.00 | 45,600.00 | 5.97 |
| JEERA | 19-Jan-24 | 44,225.00 | 45,075.00 | 44,225.00 | 45,075.00 | 6.00 |
| DHANIYA | 20-Dec-23 | 8,040.00 | 8,200.00 | 8,040.00 | 8,156.00 | 1.44 |
| DHANIYA | 19-Jan-24 | 8,300.00 | 8,390.00 | 8,300.00 | 8,334.00 | 1.36 |

Spot Market Update

| Commodity | Place | Price | % Chg |
|----------------------------|-----------|-----------|-------|
| Jeera | उंझा | 46,293.15 | 2.18 |
| Jeera | जोधपुर | 47,000.00 | 0 |
| Dhaniya | गोंडल | 8,141.30 | 0.19 |
| Dhaniya | कोटा | 7,900.95 | -0.54 |
| Turmeric (Unpolished) | निजामाबाद | 12,595.15 | -0.1 |
| Turmeric (Farmer Polished) | निजामाबाद | 13,315.30 | -0.64 |

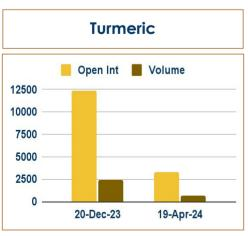
Currency Market Update

| Currency | Country | Rates |
|----------|------------|--------|
| USDINR | India | 83.32 |
| USDCNY | China | 7.10 |
| USDBDT | Bangladesh | 110.46 |
| USDHKD | Hongkong | 7.79 |
| USDMYR | Malaysia | 4.65 |
| USDAED | UAE | 3.67 |
| EURUSD | Europe | 1.10 |

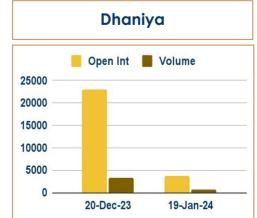
Open Interest Snapshot

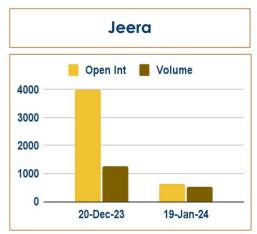
| Commodity | Expiry | % Change | % Oi Change | Oi Status |
|-----------|-----------|----------|-------------|------------------|
| TURMERIC | 20-Dec-23 | -1.59 | -0.92 | Long Liquidation |
| TURMERIC | 19-Apr-24 | -0.88 | 1.23 | Fresh Selling |
| JEERA | 20-Dec-23 | 5.97 | -0.37 | Short Covering |
| JEERA | 19-Jan-24 | 6.00 | 22.99 | Fresh Buying |
| DHANIYA | 20-Dec-23 | 1.44 | 1.19 | Fresh Buying |
| DHANIYA | 19-Jan-24 | 1.36 | 5.68 | Fresh Buying |

OI & Volume Chart









Page No. 2











Technical Snapshot



BUY JEERA DEC @ 45000 SL 44500 TGT 45800-46400. NCDEX

Spread JEERA JAN-DEC -525.00

Observations

Jeera trading range for the day is 43790-46510.

Jeera gains on low level buying after prices dropped as favorable condition for crop will boost the overall sowing activities.

The upcoming sowing of jeera that is expected to remain normal due to favorable weather condition.

Stockists are showing interest in buying on recent downfall in prices triggering short covering.

In Unjha, a major spot market, the price ended at 46293.15 Rupees gained by 2.18 percent.

Trading Levels

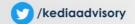
| Commodity | Expiry | Close | R2 | R1 | PP | \$1 | S2 |
|-----------|-----------|-----------|----------|----------|----------|----------|-----------|
| JEERA | 20-Dec-23 | 45,600.00 | 46510.00 | 46050.00 | 45150.00 | 44690.00 | 43790.00 |
| JEERA | 19-Jan-24 | 45,075.00 | 45640.00 | 45360.00 | 44790.00 | 44510.00 | 43940.00 |

Disclaimer: http://bit.ly/2ziDavw

Page No. 3









Technical Snapshot



BUY DHANIYA DEC @ 8100 SL 8000 TGT 8200-8300. NCDEX

Spread

DHANIYA JAN-DEC

178.00

Observations

Dhaniya trading range for the day is 7972-8292.

Dhaniya gains amid improved export and reports of slower sowing.

Support also seen increased festive buying along with robust export demand.

However, upside seen limited amid huge stocks with farmers and stockists

In Gondal, a major spot market, the price ended at 8141.3 Rupees gained by 0.19 percent.

Trading Levels

| Commodity | Expiry | Close | R2 | R1 | PP | \$1 | \$2 |
|-----------|-----------|----------|---------|---------|---------|---------|---------|
| DHANIYA | 20-Dec-23 | 8,156.00 | 8292.00 | 8224.00 | 8132.00 | 8064.00 | 7972.00 |
| DHANIYA | 19-Jan-24 | 8,334.00 | 8432.00 | 8384.00 | 8342.00 | 8294.00 | 8252.00 |

Disclaimer: http://bit.ly/2ziDavw

Page No. 4









Technical Snapshot



BUY TURMERIC DEC @ 12200 SL 12000 TGT 12500-12800. NCDEX

Spread

URMERIC APR-DEC

2318.00

Observations

Turmeric trading range for the day is 12112-12992.

Turmeric dropped after PM Modi's Turmeric Board in Telangana sparks farmer concerns in Maharashtra over HQ location.

In Sep 2023 around 9,085.81 tonnes exported as against 11,322.58 tonnes in Aug 2023 showing a drop of 19.75%.

Expectations for a 20–25 percent decline in turmeric seeding this year

In Nizamabad, a major spot market, the price ended at 13315.3 Rupees dropped by -0.64 percent.

Trading Levels

| Commodity | Expiry | Close | R2 | R1 | PP | \$1 | \$2 |
|-----------|-----------|-----------|----------|----------|----------|----------|----------|
| TURMERIC | 20-Dec-23 | 12,496.00 | 12992.00 | 12744.00 | 12552.00 | 12304.00 | 12112.00 |
| TURMERIC | 19-Apr-24 | 14,814.00 | 15264.00 | 15038.00 | 14852.00 | 14626.00 | 14440.00 |

Disclaimer: http://bit.ly/2ziDavw

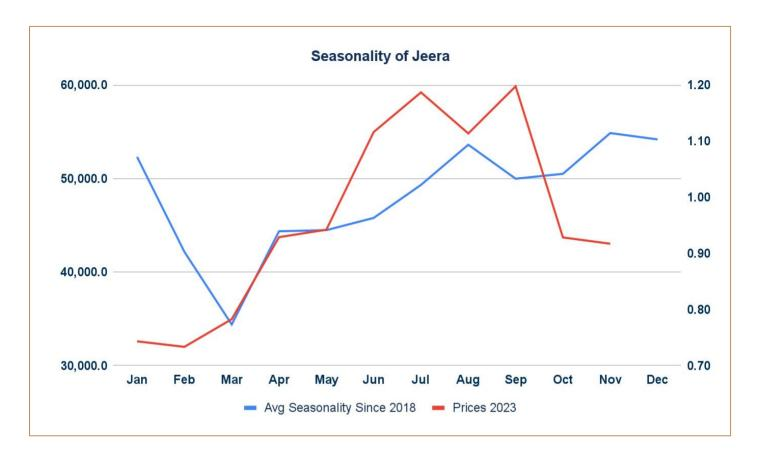
Page No. 5

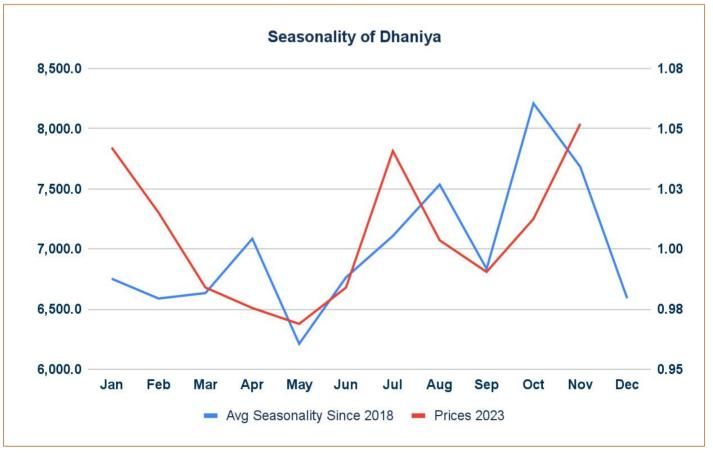












Disclaimer: http://bit.ly/2ziDavw

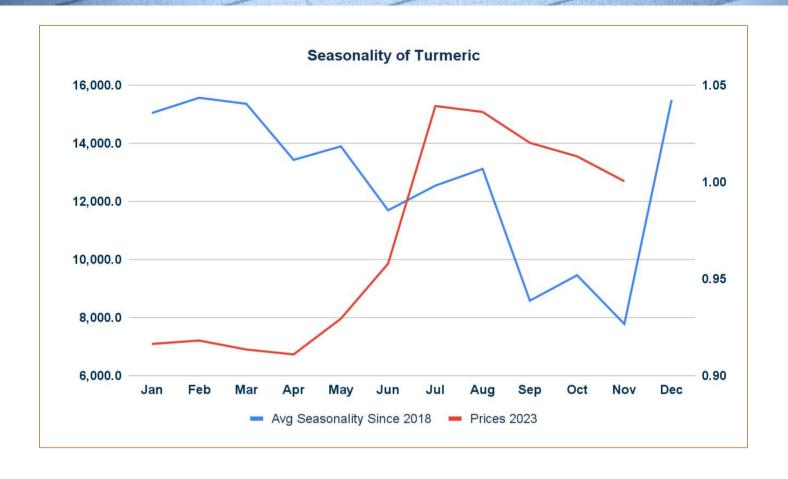
Page No. 6













| Description | Notification Date |
|---|-------------------|
| Mixing of Guatemala Cardamom with Indian Cardamom and pooling in auctions | 17-11-2023 |
| Cardamom E-auction - Payment to the Cardamom Growers | 17-11-2023 |
| Schedule for conducting e-auctions at E-auction Centre at Puttady & Bodinayakanur From 24.11.2023 to 30.11.2023 | 17-11-2023 |
| Circular No:12/2023-24- Advisory for export of Spices & Spice products to Morocco -reg | 7-11-2023 |
| Circular No:11/2023-24- Regulatory requirements / measures for imported food stuff prescribed by Qatar - reg. | 7-11-2023 |
| Schedule for conducting e-auctions at E-auction Centre at Puttady & Bodinayakanur from 27.10.2023 to 22.11.2023 | 21-10-2023 |
| List of Holidays for Cardamom E-auction Centres for the Crop Season 2023-24. | 13-3-2023 |

Disclaimer: http://bit.ly/2ziDavw











This Report is prepared and distributed by Kedia Stocks & Commodities Research Pvt Ltd. Our SEBI REGISTRATION NUMBER - INH000006156. for information purposes only. The recommendations, if any, made herein are expressions of views and/or opinions and should not be deemed or construed to be neither advice for the purpose of purchase or sale through KSCRPL nor any solicitation or offering of any investment /trading opportunity. These information/opinions/ views are not meant to serve as a professional investment guide for the readers. No action is solicited based upon the information provided herein. Recipients of this Report should rely on information/data arising out of their own investigations. Readers are advised to seek independent professional advice and arrive at an informed trading/investment decision before executing any trades or making any investments. This Report has been prepared on the basis of publicly available information, internally developed data and other sources believed by KSCRPL to be reliable. KSCRPL or its directors, employees, affiliates or representatives do not assume any responsibility for or warrant the accuracy, completeness, adequacy and reliability of such information/opinions/ views. While due care has been taken to ensure that the disclosures and opinions given are fair and reasonable, none of the directors, employees, affiliates or representatives of KSCRPL shall be liable for any direct, indirect, special, incidental, consequential, punitive or exemplary damages, including lost profits arising in any way whatsoever from the information/opinions/views contained in this Report. The possession, circulation and/or distribution of this Report may be restricted or regulated in certain jurisdictions by appropriate laws. No action has been or will be taken by KSCRPL in any jurisdiction (other than India), where any action for such purpose (s) is required. Accordingly, this Report shall not be possessed, circulated and/ or distributed in any such country or jurisdiction unless such action is in compliance with all applicable laws and regulations of such country or jurisdiction. KSCRPL requires such a recipient to inform himself about and to observe any restrictions at his own expense, without any liability to KSCRPL. Any dispute arising out of this Report shall be subject to the exclusive jurisdiction of the Courts in India.



KEDIA STOCKS & COMMODITIES RESEARCH PVT LTD

Mumbai, India

SEBI REGISTRATION NUMBER - INHO00006156

For more details, please contact: +91 93234 06035 / 96195 51022

Email: info@kediaadvisory.com